

Fordra™

Multifunction 1.75 gpm showerhead K-R27513-G

Features

- Advanced spray engine provides three premium functions: Deep massage, intense rinse, and wide coverage.
- Deep massage spray uses moving cross-streams that dance over sore shoulders to relieve stress, aches and pains.
- Intense rinse delivers a forceful spray ideal for thoroughly rinsing soap from hair.
- Change between sprays easily with a simple click of the actuation tab.
- 1.75 gpm (6.6 lpm) maximum flow rate at 80 psi (5.5 bar).
- MasterClean[™] sprayface features an easy-to-clean surface that withstands mineral buildup.
- Box includes: Showerhead.

Material

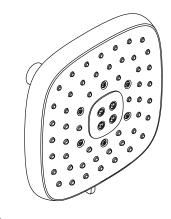
- Select KOHLER finishes feature ScratchShield[®] technology which withstands even the toughest daily use.
- KOHLER finishes resist corrosion and tarnishing.

Technology

• Katalyst® air-induction technology infuses water with air, creating bigger drops for a more powerful spray.

Installation

- G 1/2" -14 connection.
- No-tool installation; requires only hand-tightening.





Codes/Standards ASME A112.18.1/CSA B125.1 DOE - Energy Policy Act 1992 EPA WaterSense® California Energy Commission (CEC)

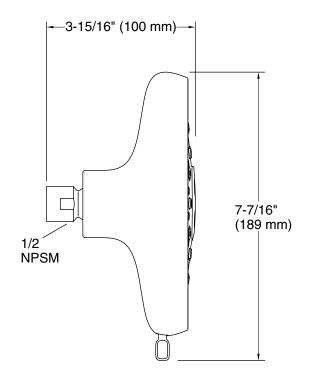
KOHLER[®] Faucet Lifetime Limited Warranty

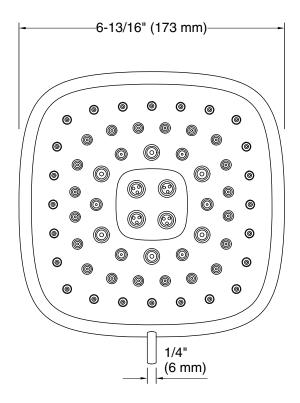
See website for detailed warranty information.



KOHLER. Faucets

Fordra™ Multifunction 1.75 gpm showerhead K-R27513-G





Technical Information

All product dimensions are nominal.

Showerhead/Body Spray:

Rated maximum 1.75 gal/min (6.6 l/min) flow: Pressure: 80 psi (5.5 bar)

Notes

Install this product according to the installation instructions.

